


Find this picture in your Diniyat Book and then colour it.




Find this picture in your Diniyat Book and then colour it



Find this picture in your Diniyat Book and then colour it.



Find this picture in your Diniyat Book and then colour it.



Lesson 3 Talk to Allah

Colour the picture below.



Lesson 3 Talk to Allah

Colour the picture below.



Lesson 6 The Ahl al-Kisa

Find the names of the Ahl al-Kisa in the wordsearch below.

A	L	Τ	A	L	Ι	В	Р	Η	S
S	K	A	N	A	S	A	Н	M	A
G	Н	M	A	Τ	M	Q	R	Y	D
A	M	U	Н	A	M	M	A	D	Ι
J	K	Н	S	L	U	L	F	G	Q
Z	A	I	N	A	I	A	В	N	X
A	L	Τ	A	M	I	Τ	A	F	C
A	В	В	A	S	R	N	Z	S	D


Lesson 6 The Ahl al-Kisa

Draw a line from each Imam's name to their number.

Imām Ali al-Hadi ('a)	1
Imām Ali ar-Rida ('a)	2
Imām Ja'far as-Sādiq ('a)	3
Imām Muhammad al-Bāqir ('a)	4
Imām Hasan al-Askari ('a)	5
Imām Muhammad al-Mahdi ('atfs)	6
Imām Hasan al-Mujtaba ('a)	7
Imām Ali al-Murtada ('a)	8
Imām Ali Zayn al-Abidin ('a)	9
Imām Husayn Sayyid ash-Shuhada ('a)	10
Imām Muhammad al-Jawād ('a)	11
Imām Musa al-Kadhim ('a)	12

Lesson 6 The Ahl al-Kisa

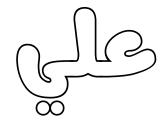
Only colour in the grapes with the name of the 14 Ma'sumeen ('a) in it. Colour the Ahl al-Kisa's names in one colour and the rest of the Imams in different colours. Do not colour the grapes with the names of prophets or other members of the Ahl al-Bayt ('a)



COLOUR THE MAMES OF THE AML AL-MSS MI ARABIC

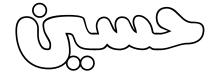
What should we say after each one of their names?











Lesson 7 The Angels (Maláikah)

Besides each description on the left, write the name of the angel that best fits on the right:

1	Records our evil deeds.	
2	Will blow the Trumpet.	
3	Distributes rizq (e.g. food).	
4	Brought revelation to all prophets from Allah.	
5	Records our good deeds.	
6	Takes everyone's soul back when they die.	
7	Question people in their graves after they are buried (two names).	